Claremont McKenna College College Senior Survey 2019 Results

Graduating Seniors

Claremont McKenna College N=245

Private/Nonsectarian 4yr Colleges - High Selectivity N=2,200

THE COLLEGE EXPERIENCE

Results from the College Senior Survey (CSS) connect academic, civic, and diversity outcomes with college experiences to examine the institutional impact of:

- Academic experiences
- Co-curricular experiences
- Diversity
- Future plans
- Satisfaction



Table of Contents

Demographics

Gender Identity and Sexual Orientation

Race/Ethnicity

Major

Finances

Academic Outcomes and Experiences

Habits of Mind

Pluralistic Orientation

Academic Self-Concept

Faculty Interaction: Mentorship

General Interpersonal Validation

Academic Outcomes

Academic Enhancement Experiences

<u>Co-Curricular Outcomes and Experiences</u>

Social Agency

Civic Engagement

Civic Awareness

Leadership

Health and Wellness

Diversity

Positive Cross-Racial Interaction

Negative Cross-Racial Interaction

Sense of Belonging

Diversity Outcomes

Campus Climate and Diversity

Future Plans

Preparedness for Future Plans

Employment

Graduate/Professional School

Probable Career/Occupation

Career Considerations

Satisfaction

Overall Satisfaction

Satisfaction with Coursework

Satisfaction with Academic Support and Courses

Satisfaction with Services and Community

Alumni Engagement



A Note about CIRP Constructs

The CIRP constructs illustrate important information from the CSS about your students.

Constructs

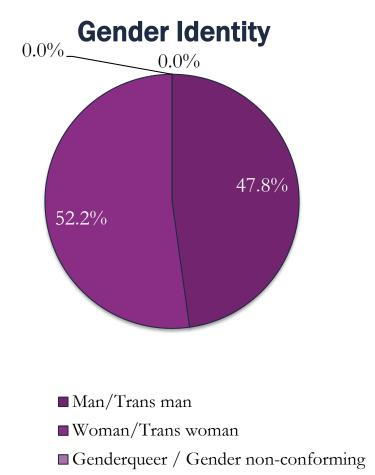
Constructs statistically aggregate questions from CIRP surveys that tap into key features of the college experience. These student traits and institutional practices contribute to learning and development in college.

Longitudinal Constructs

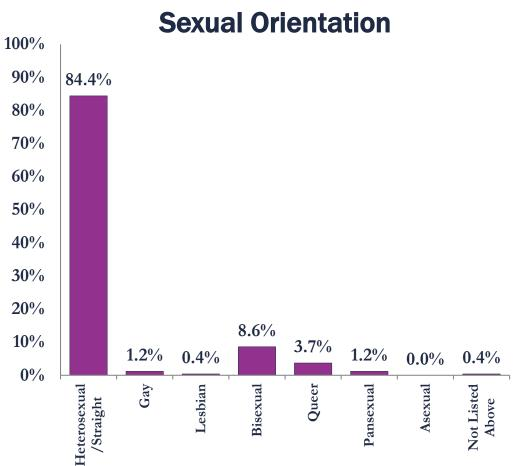
Constructs that are included in the CIRP TFS and CSS that measure change in your student population over time.

2019 College Senior Survey





■ Different identity



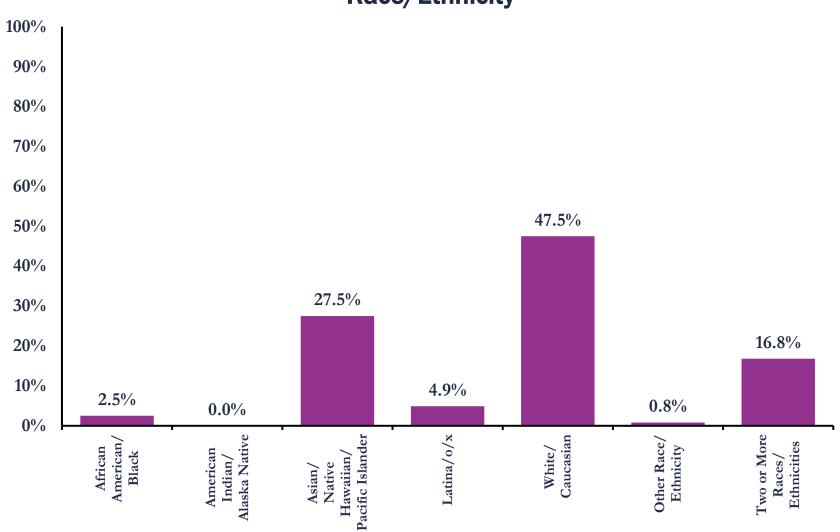
5

2019 College Senior Survey

Return to contents

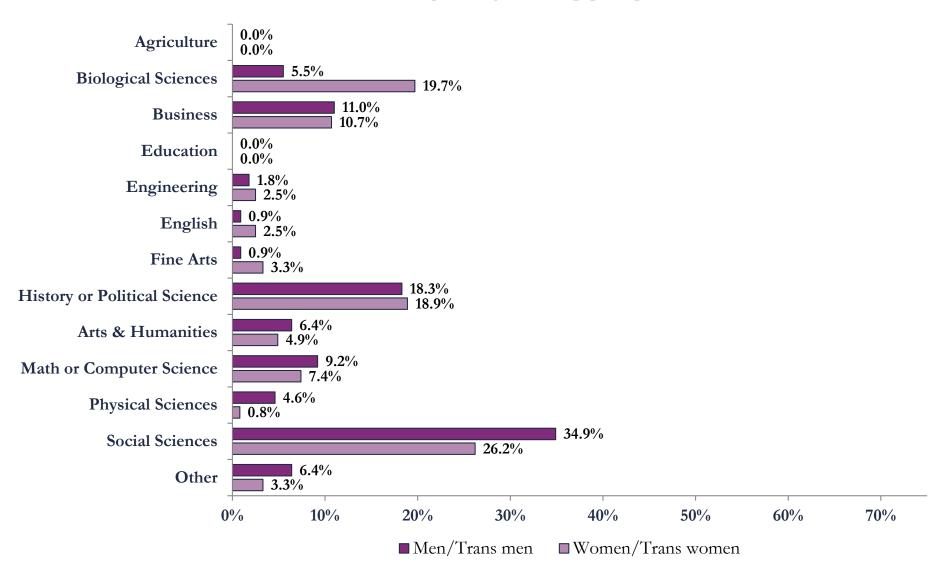


Race/Ethnicity



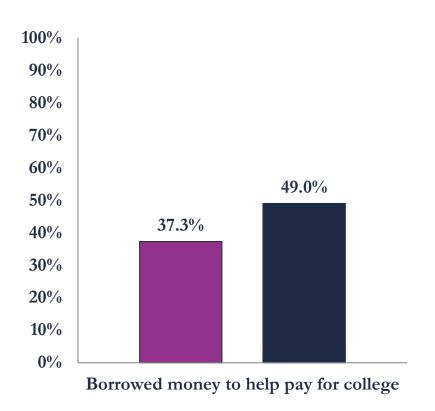


Primary Major (Aggregated)





Finances



Median Amount Borrowed

Your Institution	\$17,000.00
Comparison Group	\$24,750.00

8

■ Your Institution ■ Comparison Group

2019 College Senior Survey Return to contents



Academic Outcomes and Experiences

Students develop skills, knowledge, and abilities through their experiences both in and out of the classroom.

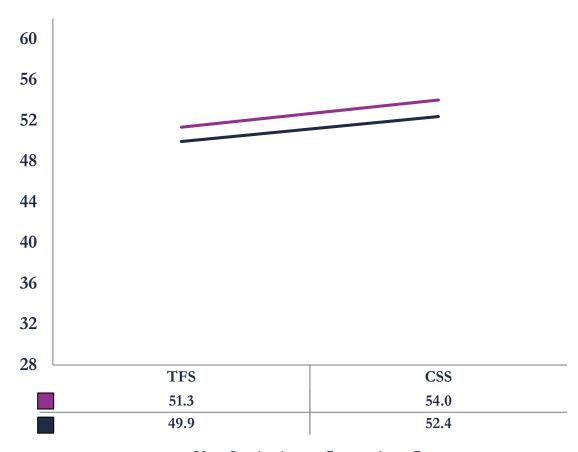
2019 College Senior Survey

Return to contents



Habits of Mind

Habits of Mind is a unified measure of the behaviors and traits associated with academic success. These learning behaviors are seen as the foundation for lifelong learning.



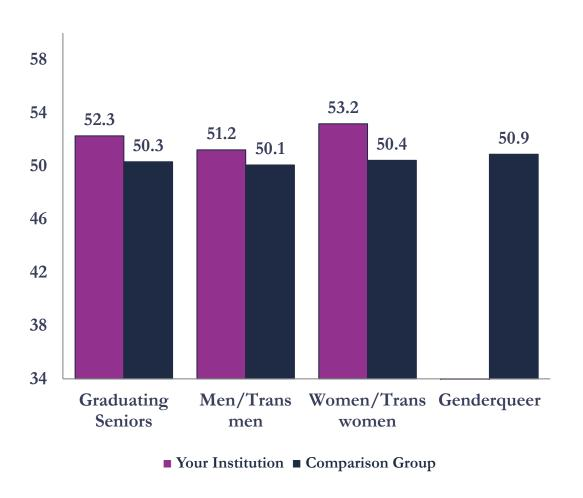
Construct Items

- Ask questions in class
- Support your opinions with a logical argument
- Seek solutions to problems and explain them to others
- Revise your papers to improve your writing
- Evaluate the quality or reliability of information you received
- Take a risk because you felt you had more to gain
- Seek alternative solutions to a problem
- Look up scientific research articles and resources
- Explore topics on your own, even though it was not required for a class
- Seek feedback on your academic work
- Accept mistakes as part of the learning process



Pluralistic Orientation

Pluralistic Orientation is a unified measure of skills and dispositions appropriate for living and working in a diverse society.



Construct Items

- Ability to see the world from someone else's perspective
- Tolerance of others with different beliefs
- Openness to having my own views challenged
- Ability to discuss and negotiate controversial issues
- Ability to work cooperatively with diverse people

Return to contents

11

2019 College Senior Survey



Academic Self-Concept

Self-awareness and confidence in academic environments help students learn by encouraging their intellectual inquiry. *Academic Self-Concept* is a unified measure of students' beliefs about their abilities and confidence in academic environments.



Construct Items

- Self-rated: Academic Ability
- Self-rated: Self-Confidence (Intellectual)

12

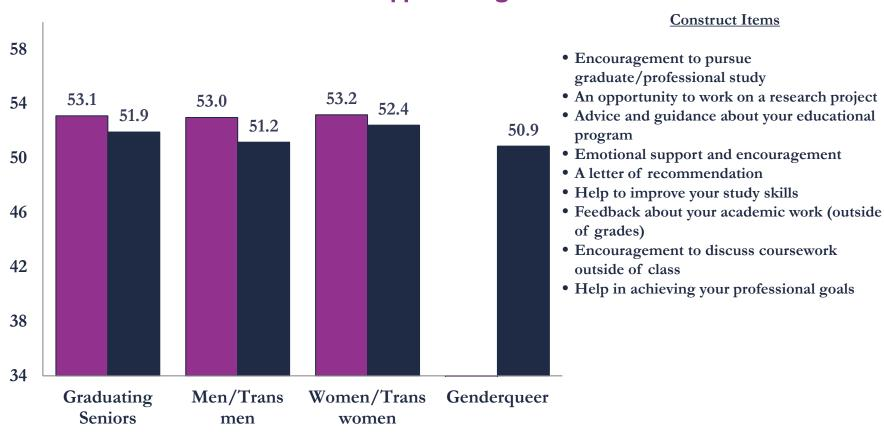
- Self-rated: Drive to Achieve
- Self-rated: Mathematical Ability

2019 College Senior Survey Return to contents



Faculty Interaction: Mentorship

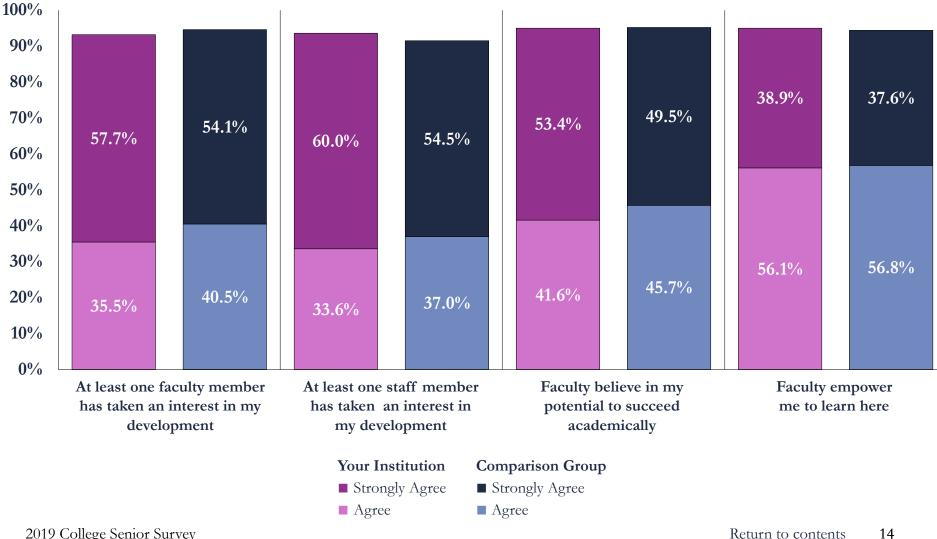
Faculty Interaction: Mentorship measures the extent to which students and faculty have mentoring relationships that foster both academic and personal support and guidance.





General Interpersonal Validation

These items measure the extent to which students believe faculty and staff provide attention to their development.

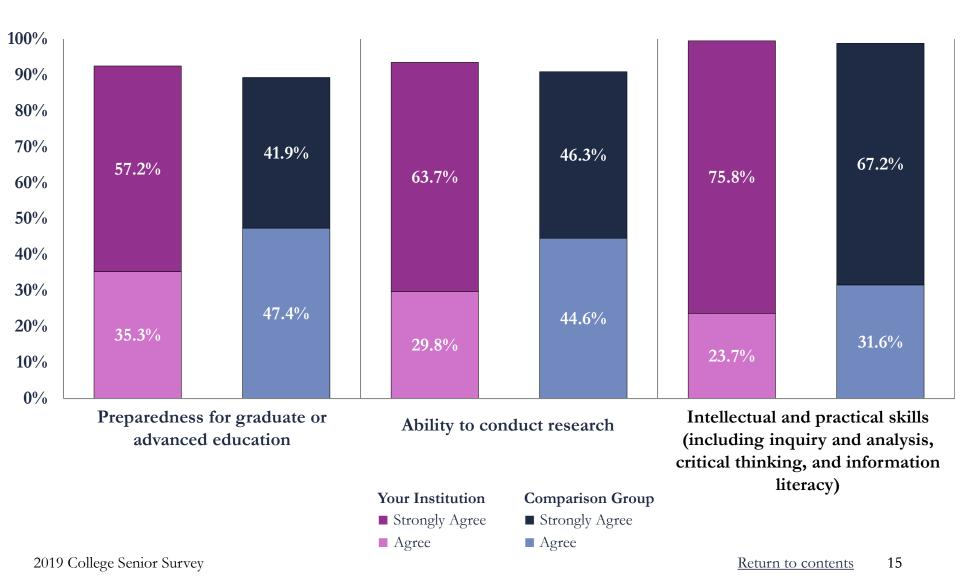


2019 College Senior Survey



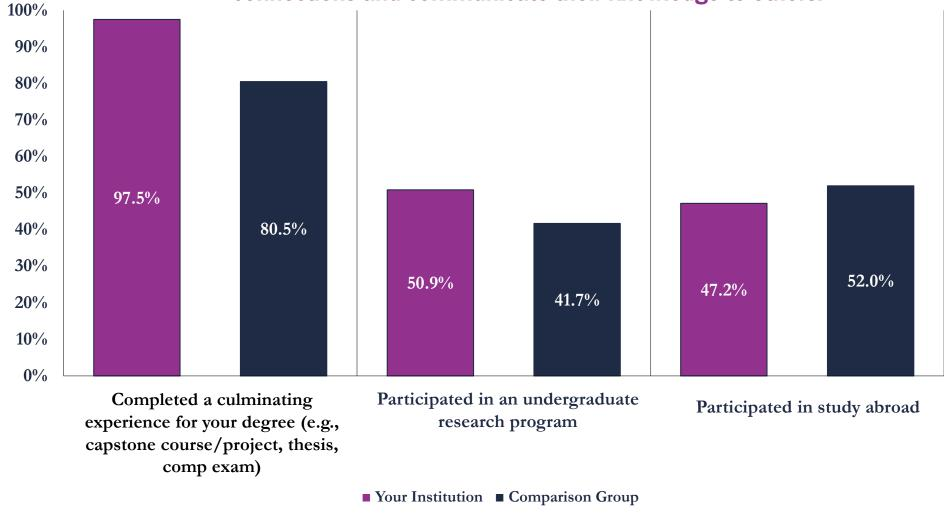
Academic Outcomes

These items illustrate the extent to which students agree that this institution has contributed to their academic skills and abilities.



Academic Enhancement Experiences

Opportunities to apply learning inside and outside the classroom augment students' academic involvement, allowing them to make meaningful intellectual connections and communicate their knowledge to others.



2019 College Senior Survey Return to contents



Co-Curricular Outcomes and Experiences

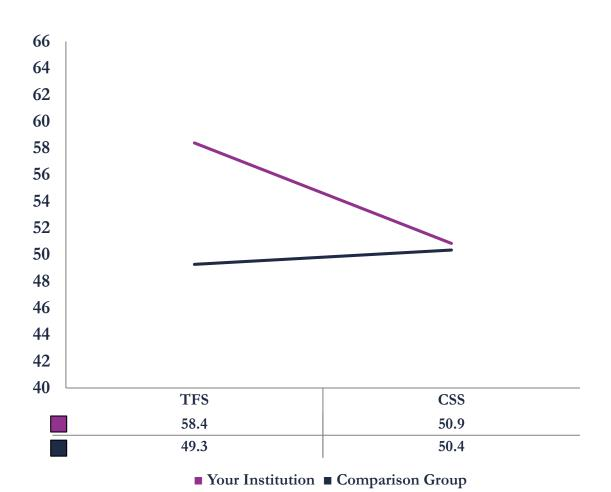
Co-curricular experiences provide opportunities for students to grow intellectually, interpersonally, and emotionally.

2019 College Senior Survey

Return to contents

Social Agency

Activities and beliefs equip and empower students to create a world that is equitable, just, democratic, and sustainable. *Social Agency* measures the extent to which students value political and social involvement as a personal goal.



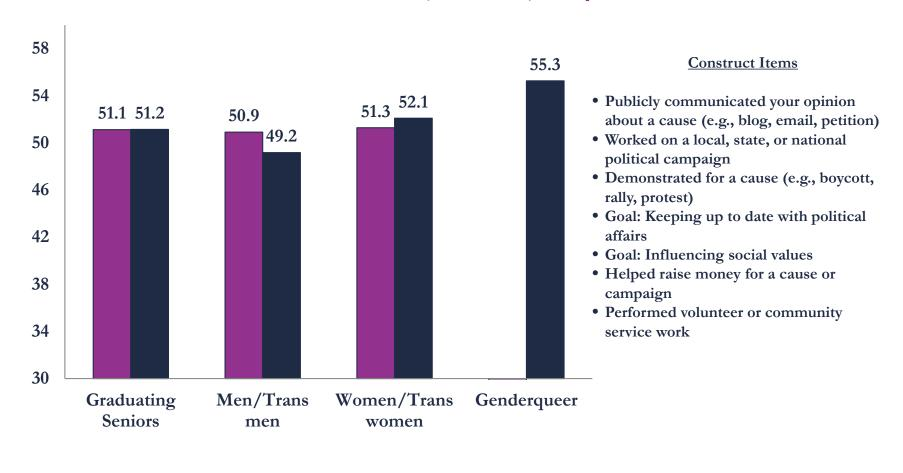
Construct Items

- Participating in a community action program
- Helping to promote racial understanding
- Becoming a community leader
- Keeping up to date with political affairs
- Influencing social values
- Helping others who are in difficulty

HERI

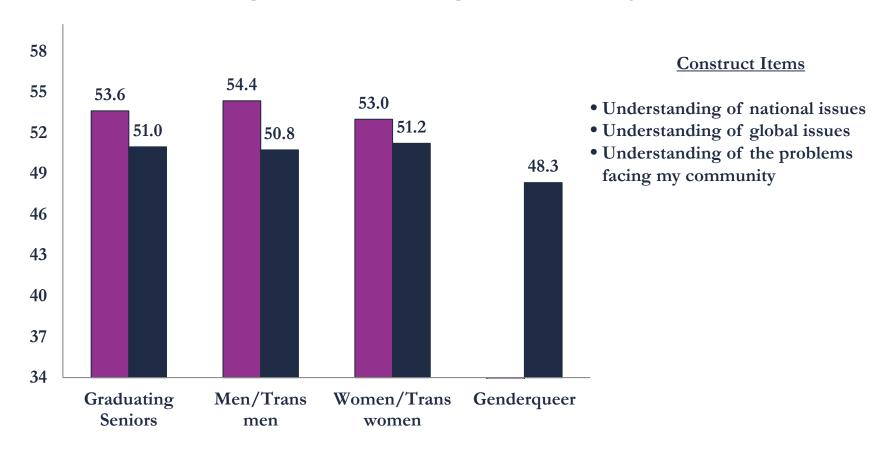
Civic Engagement

Engaged citizens are a critical element in the functioning of our democratic society. *Civic Engagement* measures the extent to which students are motivated and involved in civic, electoral, and political activities.



Civic Awareness

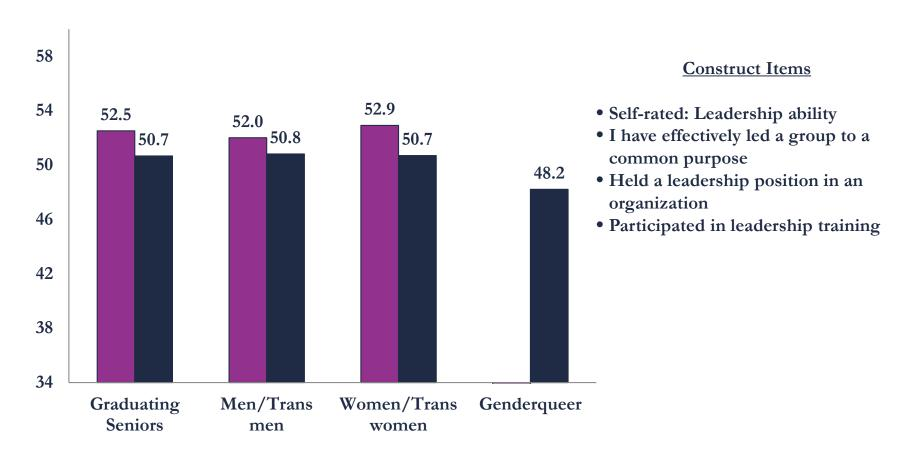
The ability to evaluate, question, and develop solutions affecting local and global communities is an important skill. *Civic Awareness* measures students' understanding of the issues facing their community, nation, and the world.





Leadership

Leadership measures students' beliefs about their leadership development and capability, and their experiences as a leader.



HERI

Health and Wellness

Students' physical and emotional well-being can affect many important aspects of the student experience, including academic performance and persistence. These items gauge student behaviors, attitudes, and experiences related to health and wellness.



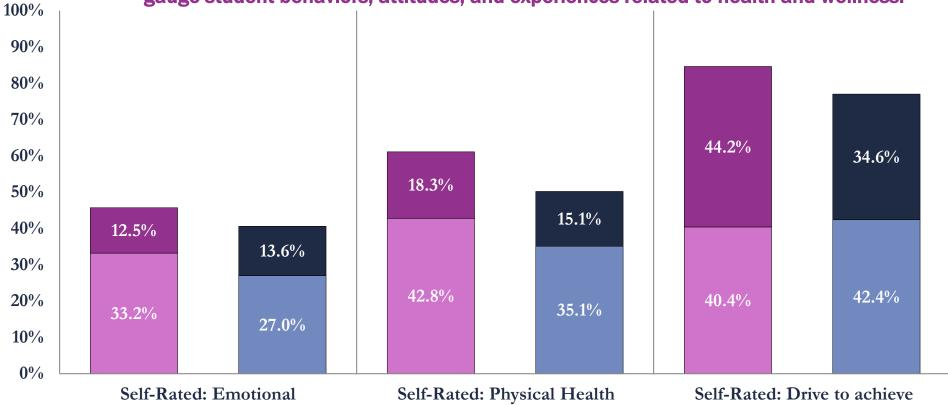
2019 College Senior Survey 22

HERI

Health

Health and Wellness

Students' physical and emotional well-being can affect many important aspects of the student experience, including academic performance and persistence. These items gauge student behaviors, attitudes, and experiences related to health and wellness.



Your Institution

■ Highest 10%

■ Above Average

Comparison Group

■ Highest 10%

■ Above Average



Diversity

The social and psychological climate on campus can impact students' ability to benefit from their educational environment and their academic success.

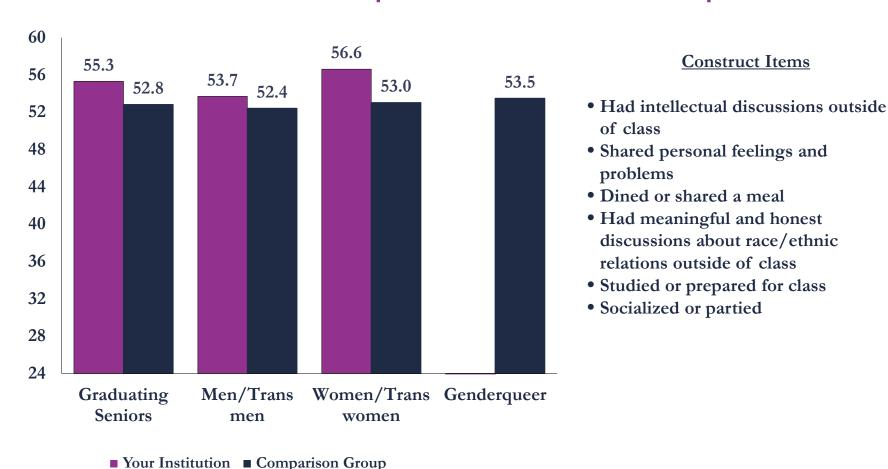
2019 College Senior Survey

Return to contents



Positive Cross-Racial Interaction

Contact with diverse peers allows students to gain valuable insights about themselves and others. *Positive Cross-Racial Interaction* is a unified measure of students' level of positive interaction with diverse peers.



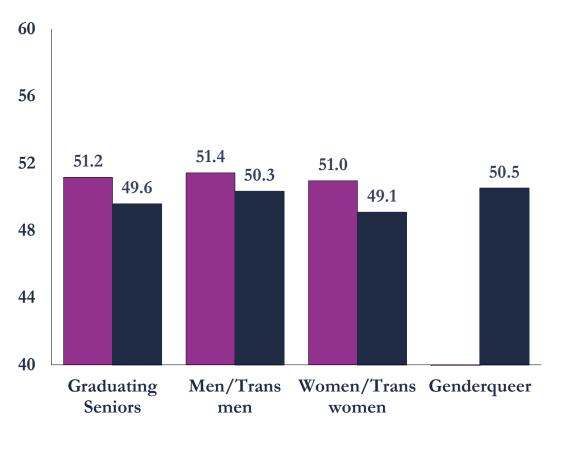
2019 College Senior Survey

Return to contents



Negative Cross-Racial Interaction

Contact with diverse peers allows students to gain valuable insights about themselves and others. *Negative Cross-Racial Interaction* is a unified measure of students' level of negative interaction with diverse peers.



Construct Items

- Had tense, somewhat hostile interactions
- Felt insulted or threatened because of your race/ethnicity

26

• Had guarded, cautious interactions

■ Your Institution ■ Comparison Group

2019 College Senior Survey

Return to contents



Sense of Belonging

The campus community is a powerful source of influence on students' development. Sense of Belonging measures the extent to which students feel a sense of academic and social integration on campus.



Construct Items

- I feel I am a member of this campus
- I feel a sense of belonging to this college
- If asked, I would recommend this college to others

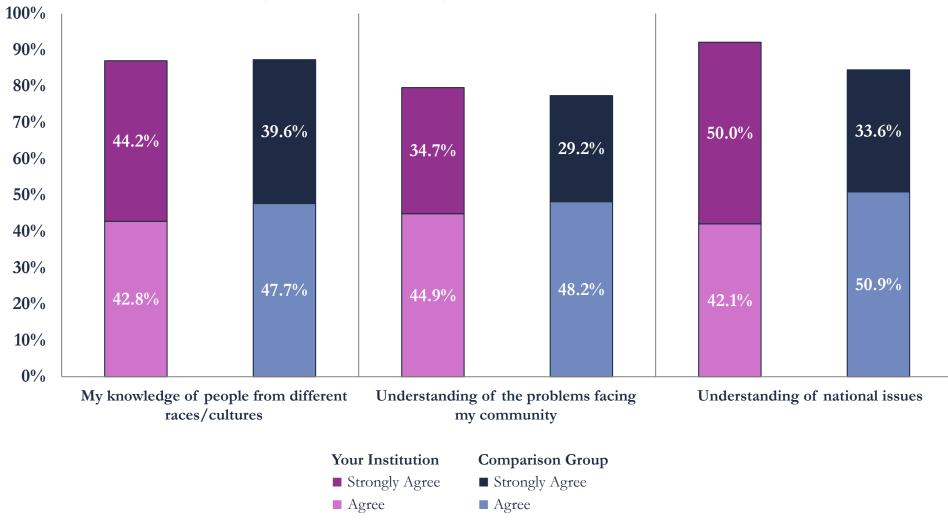
■ Your Institution ■ Comparison Group

2019 College Senior Survey Return to contents 27



Diversity Outcomes

Contact with diverse students, faculty, and ideas allows students to gain valuable insights about themselves and others.

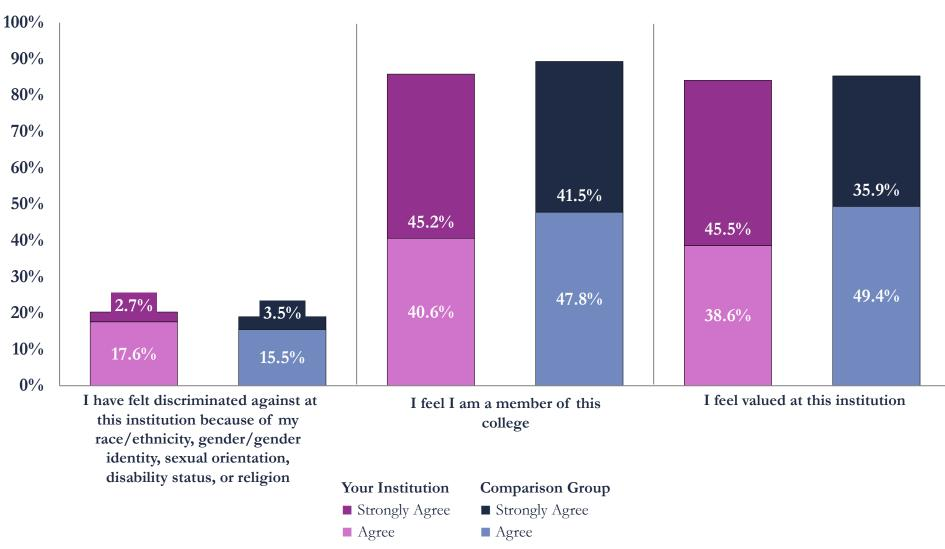


2019 College Senior Survey Return to contents 28



Campus Climate and Diversity

A diverse and inclusive campus environment strengthens students' learning experiences and prepares them to participate in an increasingly diverse society.





Future Plans

This section describes students' degree aspirations and career plans.

2019 College Senior Survey

Return to contents



Future Plans

Preparedness for Future Plans



This institution has prepared me for employment after college

This institution has prepared me for graduate or advanced education



2019 College Senior Survey <u>Return to contents</u> 31



Future Plans: Employment

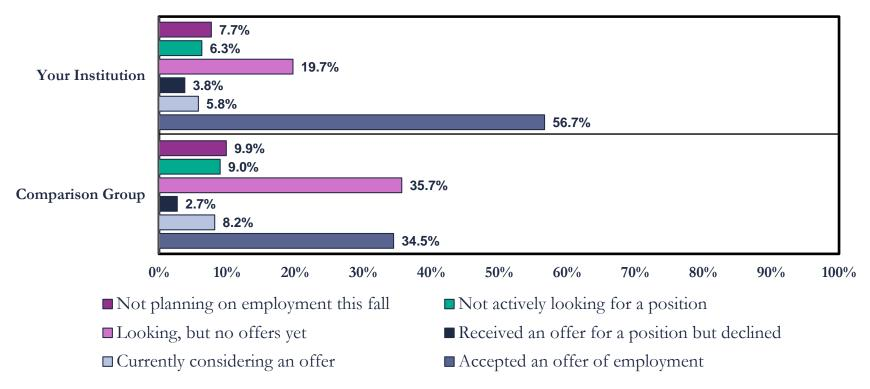
Planned Primary Activity Fall 2019

Working full-time

Working part-time

Your	Comp
<u>Inst</u>	<u>Group</u>
82.4%	75.4%
19.7%	27.1%

Current state of employment plans



2019 College Senior Survey



Future Plans: Graduate/Professional School

Planned Primary Activity Fall 2019	Your Institution	Comparison Group
Attend graduate/professional school full-time	13.3%	21.4%
Attend graduate/professional school part-time	3.1%	5.1%
Current State of Educational Plans		
Accepted and will be attending in fall	8.3%	16.3%
Still awaiting responses, no acceptances	0.5%	2.3%
No plans to apply to school now or in the future	10.2%	14.9%

2019 College Senior Survey

Return to contents



Future Plans

Probable Career/Occupation

Career/Occupation	Your <u>Inst</u>	Comp <u>Group</u>	Career/Occupation	Your <u>Inst</u>	Comp <u>Group</u>
Artist	7.4%	10.6%	Health professional	1.3%	6.4%
Business	38.0%	19.1%	Homemaker (full-time)	0.4%	0.1%
Business (Clerical)	4.4%	1.6%	Lawyer	4.4%	3.5%
Clergy	0.0%	0.0%	Military (career)	0.4%	0.3%
College Teacher	3.5%	3.6%	Nurse	0.0%	0.8%
Doctor (MD or DDS)	4.8%	5.6%	Research Scientist	2.6%	5.4%
Education (secondary)	0.4%	2.2%	Social/Welfare/Rec Worker	0.9%	2.7%
Education (elementary)	0.9%	2.2%	Skilled worker	0.0%	0.0%
Engineer	11.8%	12.1%	Other choice	14.8%	13.5%
Farmer or forester	0.0%	2.8%	Undecided	3.9%	7.3%

2019 College Senior Survey Return to contents



Future Plans

When thinking about your career path after college, how important are the following considerations:

(Percentages combine "Essential" and "Very Important" responses)

	Your Institution	Comparison Group
Work/Life balance	82.8%	85.4%
Stable, secure future	80.6%	84.2%
Availability of jobs	67.1%	71.7%
Ability to pay off debt	52.2%	64.3%
Leadership potential	72.5%	66.1%
Expression of personal values	68.2%	69.7%
Creativity and initiative	63.2%	64.2%
High income potential	66.2%	58.5%
Working for social change	53.5%	52.6%
Social recognition or status	37.8%	30.6%
Connection to college major	36.8%	49.2%

2019 College Senior Survey



Satisfaction

Understanding how students perceive their college experience identifies areas that are working well and sheds light on those that need improvement.

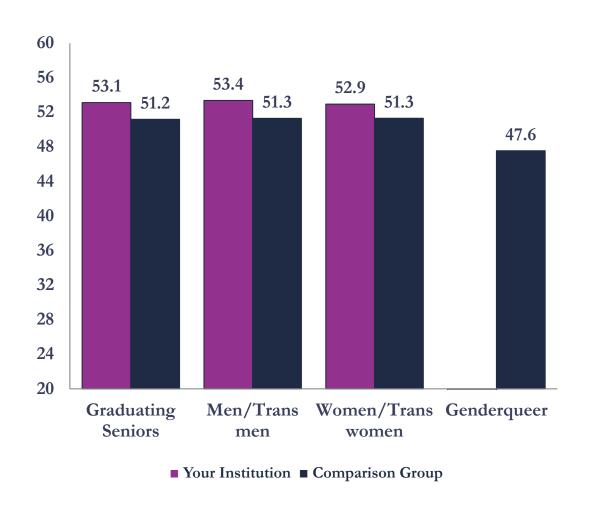
2019 College Senior Survey

Return to contents



Overall Satisfaction

Overall Satisfaction measures students' satisfaction with the college experience.



Construct Items

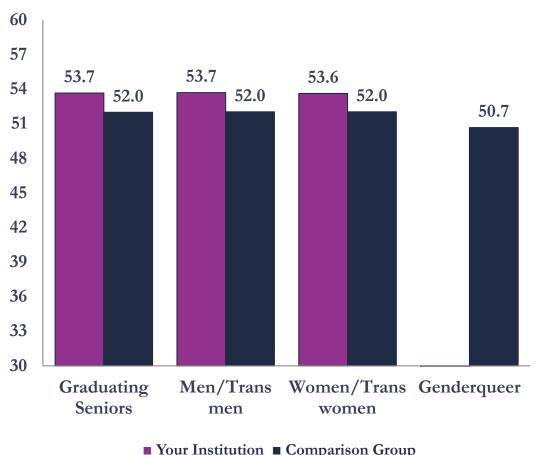
- Overall college experience
- If you could make your college choice over, would you still choose to enroll at your current college
- Overall quality of instruction

2019 College Senior Survey Return to contents



Satisfaction with Coursework

Satisfaction with Coursework measures the extent to which students see their coursework as relevant, useful, and applicable to their academic success and future plans.



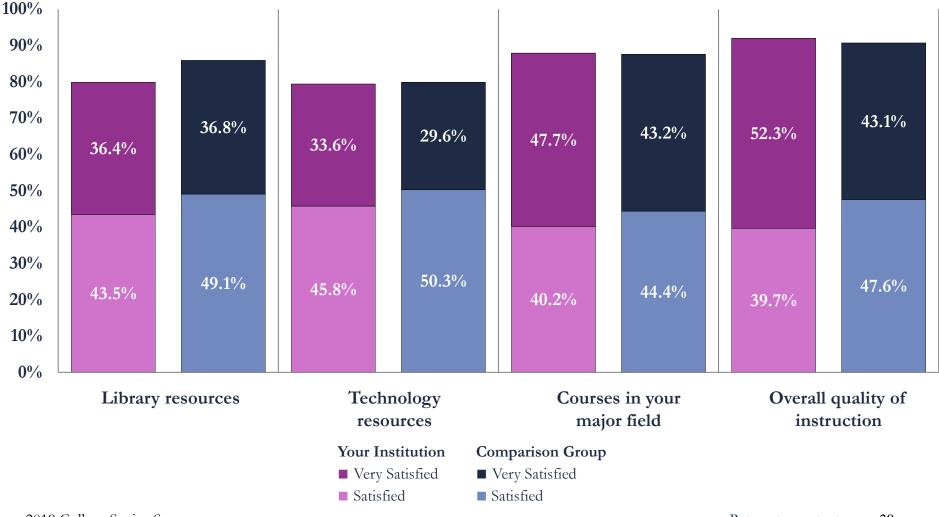
Construct Items

- Relevance of coursework to career plans
- Relevance of coursework to everyday life
- Courses in your major field
- General education or core curriculum courses



Satisfaction with Academic Support and Courses

In addition to actual coursework, various support services are instrumental in shaping students' academic experiences.

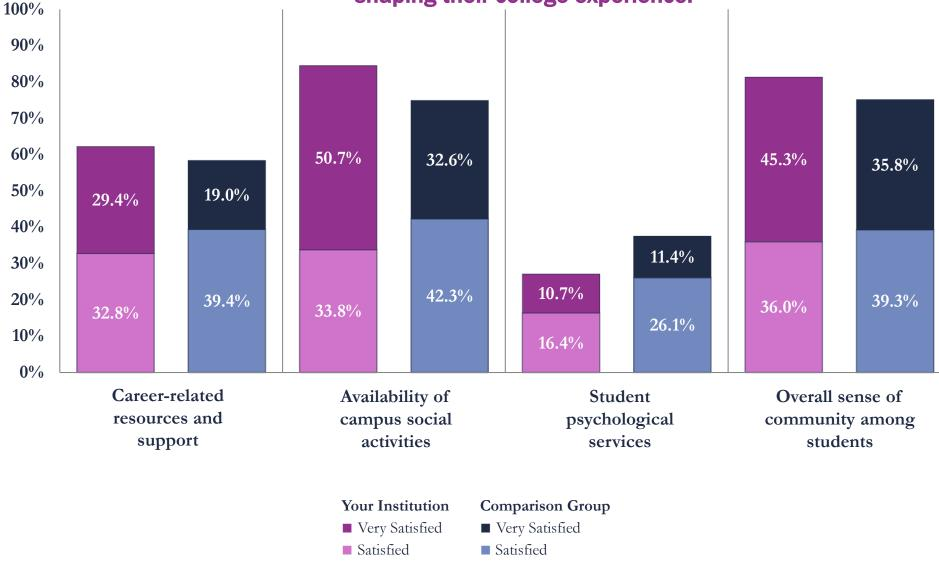


2019 College Senior Survey <u>Return to contents</u> 39

HERI

Satisfaction with Services and Community

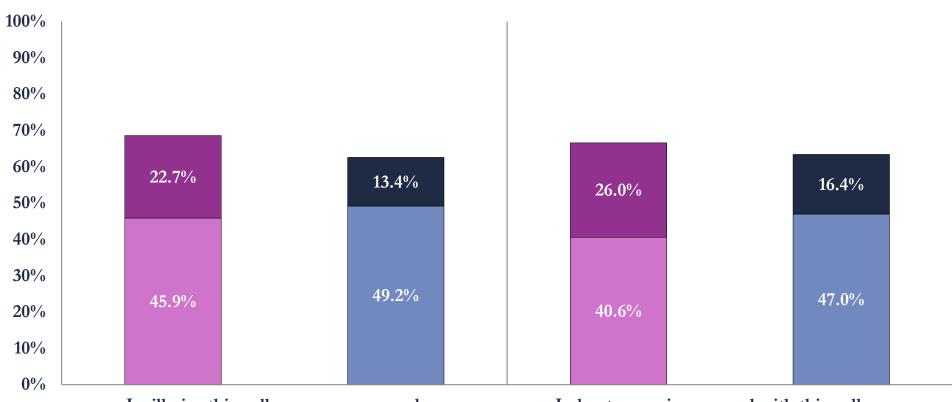




2019 College Senior Survey Return to contents 40




Alumni Engagement



I will give this college money as an alum

I plan to remain engaged with this college (e.g. campus events, fundraising, admissions)



2019 College Senior Survey Return to contents 41



The more you get to know your students, the better you can understand their needs.

For more information about HERI/CIRP Surveys

The Freshman Survey
Your First College Year Survey
Diverse Learning Environments Survey
College Senior Survey
Staff Climate Survey
The Faculty Survey

Please contact: heri@ucla.edu (310) 825-1925 www.heri.ucla.edu